Drypower Ge

HYBRID GEL TYPE EEP CYCLE POWER

SLA

12Ah

12GB12C

Rechargeable Hybrid Gel Lead Acid Battery

SPECIFICA	TIONS				
Nominal Voltage		12V			
Nominal Capacity 20 hour rate 5 hour rate 1 hour rate 1C	(0.60A to 10.50V) (2.04A to 10.20V) (6.6A to 9.60V) (12A to 9.60V)	12Ah 10.2Ah 6.6Ah 6.4Ah			
Weight		Approx. 4.03kg			
Internal Resistanc	e (at 1KHz)	Approx. 13mΩ			
Maximum Dischar	ge Current (5 secs)	180A			
Charge Methods of Cycle Use Charging Volto Coefficient -5.0 Maximum Char Standby Use Float Charging Coefficient -3.0 Operating Temper	ige mV/°C/Cell rging Current Voltage mV/°C/Cell	13.8V to 14.4V 3.6A 13.5V to 13.8V			
Charge Discharge		−15°C to 40°C −15°C to 50°C			
Storage		-15°C to 40°C			
Charge Retention 1 month 3 months 6 months	(Shelf Life) at 20°C	92% 90% 80%			
Case Material		ABS UL94 HB			
Termination		F2 (Faston Tab 250)			
Approved for tranAir (IATA/ICAO pRoad	• •				
Barcode		9319632520024			



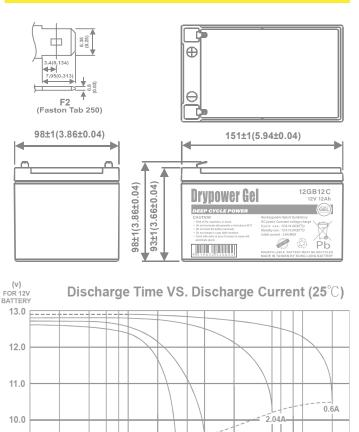
DIMENSIONS

12V

mm (inch)

GEL

GEL Deep Cycle



6.6A

40 60

Discharge Time

▶ | ←

2

5 6 8 10

hours

12A

20

9.0

8.0

2

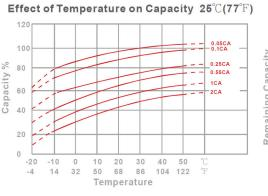
4

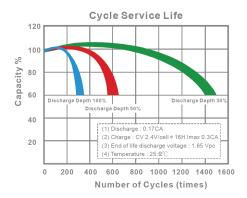
6 8 10

minutes

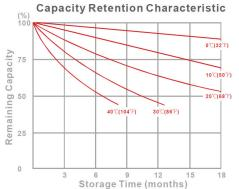
20

CHARACTERISTICS CHARTS

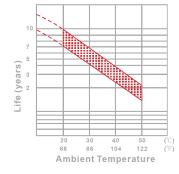




PERFORMANCE DATA







FEATURES & BENEFITS

- Industry leading 99.99% pure lead content for superior service life and dependable performance.
- Gel compound contains more electrolyte that is more evenly distributed across the battery, producing stable output throughout its service life, minimising sulphation and significantly improving standby life.
- Low internal resistance for optimum charge and discharge efficiency.
- Maintenance free technology and non-spillable design.
- Better suited for more extreme operating temperatures.
- Manufactured by Kung Long Battery (KLB) at facilities in Taiwan and Vietnam. KLB is a leading manufacturer and complies with relevant international quality standards including ISO9001, CE ETL9000, UL1989, OHSAS18001 and ISO17025. KLB supports Green Sustainable supply chain practices.



	End Voltage	1.85V	1.80V	1.75V	1.70V	1.67V	1.65V	1.60V
me								
5	min	367	416	446	468	479	490	509
10	min	243	278	302	320	329	332	341
15	min	167	205	229	248	253	259	265
30	min	101	118	131	140	143	146	149
60	min	78.4	84.5	87.7	89.6	90.4	91.1	92
120	min	45.5	48.2	49.9	51.4	51.9	52.5	53.2
180	min	31.5	33.6	35.1	36.3	36.7	37.2	37.7
240	min	26.2	27.7	28.9	29.8	30.2	30.6	31.1
300	min	23.3	24.2	24.9	25.6	25.90	26.2	26.6
600	min	13.4	13.9	14.3	14.7	14.80	15	15.2
1200	min	6.79	7.06	7.29	7.59	7.68	7.77	7.94

Discharge Rates in Amperes to Various End Voltages at 25°C (77°F)								
Time	End Voltage	1.85V	1.80V	1.75V	1.70V	1.67V	1.65V	1.60V
5	min	32.6	38.4	42.1	45.1	46.4	47.7	50.3
10	min	20.9	24.3	26.6	28.5	29.1	29.6	30.4
15	min	18.2	19.6	20.8	21.7	22	22.3	22.9
30	min	10.9	11.7	12.1	12.5	12.6	12.8	13
60	min	7.02	7.53	7.76	7.97	8.05	8.12	8.21
120	min	3.63	3.92	4.1	4.25	4.31	4.36	4.42
180	min	2.57	2.78	2.94	3.05	3.09	3.13	3.18
240	min	2.09	2.27	2.39	2.46	2.49	2.52	2.56
300	min	1.92	2	2.06	2.11	2.13	2.16	2.2
600	min	1.09	1.14	1.18	1.21	1.22	1.24	1.26
1200	min	0.574	0.598	0.621	0.636	0.642	0.649	0.65

All data on the spec. sheet is an average value:

The tolerance range : X < 6min (+15%~–15%), 6min ≤ X < 10min (+12%~–12%), 10min ≤ X < 60min (+8%~–8%), X ≥ 60min (+5%~–5%)

Performance may vary depending on application. All specifications are correct at time of creation. All specifications and operation conditions contained in this datasheet are subject to change or improvement without prior notice to the user. This data is for evaluation purposes only. No guarantee is intended or implied by this data. For clarification and updated information, please contact us.

Aug2020